Manifestation of the Magnetic Resonance Mode in the Nodal Quasiparticle Lifetime of the Superconducting Cuprates

A. A. Kordyuk,^{1,2} S.V. Borisenko,¹ A. Koitzsch,¹ J. Fink,¹ M. Knupfer,¹ B. Büchner,¹ H. Berger,³ G. Margaritondo,³ C. T. Lin,⁴ B. Keimer,⁴ S. Ono,⁵ and Yoichi Ando⁵

¹Leibniz-Institut für Festkörper-und Werkstoffforschung Dresden, P.O.Box 270016, 01171 Dresden, Germany

²Institute of Metal Physics of National Academy of Sciences of Ukraine, 03142 Kyiv, Ukraine

³Institut de Physique de la Matièrie Complexe, EPFL, CH-1015 Lausanne, Switzerland

⁴Max-Planck Institut für Festkörperforschung, D-70569 Stuttgart, Germany

⁵Central Research Institute of Electric Power Industry, Komae, Tokyo 201-8511, Japan

(Received 17 February 2004; published 25 June 2004)

Studying the nodal quasiparticles in superconducting cuprates by photoemission with highly improved momentum resolution, we show that a new "kink" feature in the scattering rate is a key to uncover the nature of electron correlations in these compounds. Our data provide evidence that the main doping independent contribution to the scattering can be well understood in terms of the conventional Fermi liquid model, while the additional doping dependent contribution has a magnetic origin. This sheds doubt on applicability of a phonon-mediated pairing mechanism to high-temperature superconductors.

DOI: 10.1103/PhysRevLett.92.257006

PACS numbers: 74.25.Jb, 71.15.Mb, 74.72.Hs, 79.60.-i

The concept of self-energy, viz., a nonlocal dynamic potential that encapsulates the effects of the electronic correlations on the behavior of an individual electron, plays a fundamental role in many-body physics [1]. Direct access to this quantity, offered nowadays by angleresolved photoemission spectroscopy (ARPES) [2], has stimulated attempts to answer questions that are vital for the understanding of high-temperature superconductivity: (i) What is responsible for the unusual normal state properties? (ii) What couples electrons in pairs in the superconducting state? The self-energy of nodal quasiparticles determined by ARPES [3-7] has turned out to be a key quantity to examine both problems, which can be reduced to the validity of the marginal Fermi liquid phenomenology (MFL) [3,8-10] and to the origin of the kink in the dispersion [3–7], respectively.

The photoemission intensity, which is measured by ARPES as a function of the kinetic energy and in-plane momentum of the outgoing electrons, provides access to the spectral function of a single electron removal, which is supposed to reflect the quasipartical properties of the remaining photohole: its effective mass and lifetime. These properties can be expressed in terms of a quasiparticle self-energy [1] $\Sigma(\omega) = \Sigma'(\omega) + i\Sigma''(\omega)$. The MFL phenomenology has been introduced in order to describe many unusual physical properties of the normal state in superconducting cuprates [8]. One of the main present arguments in favor of the "marginality" of quasiparticles in cuprates came from photoemission spectra taken along the nodal direction of the Brillouin zone (BZ), namely, from analysis of the scattering rate which is proportional to the imaginary part of the self-energy. It has been shown that $\Sigma''(\omega, T)$ within a certain frequency range can be well approximated by a linear dependence on frequency and temperature [3] that agrees with the MFL model, although it has been pointed out that such an agreement could be accidental [10]. The peculiarities in the photoemission spectra that appear upon entering the superconducting state are commonly ascribed to the interaction with the magnetic mode (see [11,12], and references therein), but recently a phonon mechanism has been revived [7,13]. Again, the focusing point is the nodal direction, where the quasiparticle dispersion exhibits a so-called kink [4,5]. The fact that the kink in the experimentally observed dispersion hardly depends on doping and persists in all families of superconducting cuprates [7,13] could be a solid argument for the phonon scenario. However, one can argue that the dispersion kink is not the best quantity to monitor small changes in the electron self-energy because it appears as just a sharpening of a bend of the same sign in the renormalized (experimental) dispersion, which is present at any temperature and doping [6,14]. The kink in the scattering rate, which has been recently reported for $La_{2-x}Sr_xCuO_{4+\delta}$ [13] and $Bi_{2-x}Pb_xSr_2CaCu_2O_{8+\delta}$ [14], appears to be much more convenient in this sense because it develops on top of the strong normal state scattering, which has the opposite curvature.

In this Letter we show that the "scattering rate kink" makes it possible to distinguish between the different scattering channels. We argue that the main contribution to the scattering can be well understood in terms of the conventional Fermi liquid model (FL) [1], while the additional doping dependent contribution apparently has a magnetic origin [11,12].

It is the width of the momentum distribution curves (MDCs) that is unambiguously related to the scattering rate: $\Sigma''(\omega) = v_b(\omega)$ FWHM(ω)/2, where v_b , is the bare

velocity, whose frequency dependence we neglect here, taking $v_b(\omega) \approx v_F = 4 \text{ eV} \text{ Å}$ [15], and FWHM(ω) is the full width at half maximum of each MDC at given ω . Considerable improvement of the momentum resolution, which allows one to observe a FWHM for E_F MDC of 0.015 Å^{-1} , gave us the possibility to perform a study on the scattering rate kink as a function of doping and temperature. We investigated the superstructure-free $Bi_{2-x}Pb_xSr_2CaCu_2O_{8+\delta}$ [Bi(Pb)-2212] in a wide doping range, as well as $Bi_2Sr_2CaCu_2O_{8+\delta}$ (Bi-2212) and $Bi_2Sr_{2-x}La_xCuO_{6+\delta}$ (Bi-2201). We label the samples according to their doping level and critical temperature, e.g., "UD76" reads for underdoped, $T_c = 76$ K. The doping level of the samples has been checked using the Fermi surface mapping technique [16] at room temperature and measuring the coupling strength [17] below T_c . The presented data have been obtained using an experimental setup where we combined a high resolution light source with a wide excitation energy range (U125/1-PGM beam line at BESSY), an angle-multiplexing photoemission spectrometer and a 3-axis rotation cryo manipulator. Bi(Pb)-2212 OP88 has been measured using a He discharge lamp.

Figure 1(a) shows the scattering rate as a function of frequency for optimally doped Bi(Pb)-2212 OP89 for different temperatures. The scattering rate is presented in momentum units. A sharp kink seen in $\Sigma''(\omega)$ at 0.1 eV (indicated by the arrow) at 40 K (below $T_c = 88$ K) gradually vanishes with increasing temperature. Another important finding is that the high binding energy tail of $\Sigma''(\omega)$ shifts upwards with temperature similar to the $\Sigma''(0)$ value. This shift, being in agreement with optical conductivity results [18], contradicts, in fact, the MFL scenario [8], according to which $\Sigma''(\omega, T) \propto$ $\max(|\omega|, T)$. Such a shift of the whole curve is expected within the FL model when the scattering rate is determined by an Auger-like decay (the process where, in our case, the hole decays into two holes and one electron [1]) that gives $\Sigma'' \propto \omega^2 + (\pi T)^2$. The FL behavior is generally expected for overdoped samples [19], and in Fig. 1(a) we add the FL parabola (solid line) which perfectly fits the scattering rate for an OD69 sample above T_c in the whole binding energy range. This parabola evidently describes the main contribution to $\hat{\Sigma}''$ at any temperature. The additional contribution, which is seen as a hump on top of the FL parabola, must originate from an additional interaction which can be responsible for the unusual properties of the cuprates. In Fig. 1(b) we evaluate this interaction subtracting the FL parabola for each temperature and setting the resulting offsets to zero. We ascribe this additional interaction to scattering via a bosonic channel for reasons which we discuss below.

Two components are essential for the scattering process via a bosonic channel: the boson density of states, which supplies bosons to scatter with, and the electron density of states, which supplies a phase space for electrons to scatter into. Any peculiarities such as peaks or

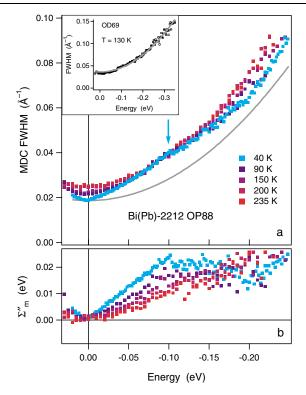


FIG. 1 (color). Temperature dependence of the scattering rate for the nodal quasiparticles in optimally doped (Bi, Pb)₂Sr₂CaCu₂O_{8- δ}. In (a), the FWHM of the MDCs of the photoemission intensity is shown for different temperatures as a function of the energy of the quasiparticles. The gray solid line represents a contribution from the usual Auger decay (Fermi liquid parabola) [1] obtained by fitting the data for the highly overdoped sample (OD69) at 130 K (see inset). (b) illustrates the result of a subtraction of the Fermi liquid parabola for each temperature in terms of the imaginary part of the self-energy (the FWHM/2 is multiplied to the bare Fermi velocity $v_F = 4 \text{ eV} \text{ Å}$).

gaps in both densities can result (alone or in their combination) in the discussed kink on $\Sigma''(\omega)$. For example, the superconducting gap or pseudogap can produce a drop in the scattering rate at low binding energy ($|\omega| < \Delta$) even within the Auger scattering process. A similar kink can be expected from a van Hove singularity which is close to the Fermi level in overdoped cuprates [20,21]. On the other hand, a bosonic mode (either phononic or magnetic) or a bosonic gapped spectrum, even with a constant electronic density of states, can be responsible for such an additional scattering channel [12] as displayed in Fig. 1(b)—in the simplest case of a constant electronic density of states, the coupling to a single mode gives a step function in $\Sigma''(\omega)$. In order to distinguish between these possible reasons for the scattering rate kink formation, we studied the $\Sigma''(\omega)$ dependencies as function of doping and temperature.

Figure 2 shows a set of $\Sigma''(\omega)$ curves (waterfall plots with 0.01 Å⁻¹ offset) for Bi(Pb)-2212 UD76 (a), OP88 (b), OD73 (d), and Bi-2212 OP89 (c) at different

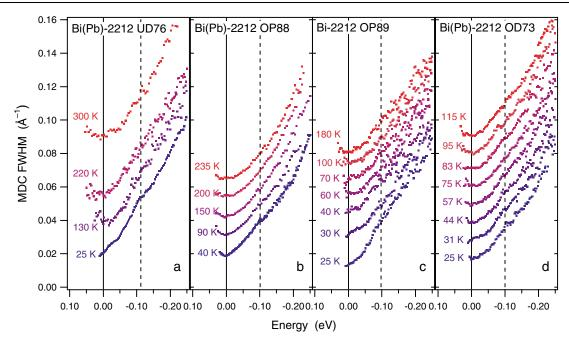


FIG. 2 (color). Evolution of the scattering rate kink with doping and temperature. The MDC width as a function of energy is presented for a selected number of temperatures for the superstructure-free Bi(Pb)-2212 and pure Bi-2212 samples of different doping levels from underdoped, $T_c = 76$ K (a), to overdoped, $T_c = 73$ K (d).

temperatures. While for the overdoped sample the kink disappears above T_c [between 57 and 75 K in Fig. 2(d)], for the underdoped samples it persists above T_c and vanishes at higher temperatures which may be related to T^* . In Fig. 3 we compare the absolute values of $\Sigma''(\omega)$ for underdoped (UD76) and overdoped (OD73) Bi(Pb)-2212 at T = 25 K. The room temperature scattering rates for these two samples coincide within the experimental error bars. It is seen that at low temperature the underdoped sample exhibits a much higher scattering rate with a more pronounced kink that has a tendency to disappear completely at higher doping levels [14]. The differences between these data and the FL parabola [solid line, the same as in Fig. 1(a)] demonstrate that the additional scattering channel of the nodal quasiparticles is highly doping dependent, which rules out the phonon scenario [22], leaving space for magnetic excitations as the only bosons responsible for this additional channel [11,12].

According to the magnetic scenario, two contributions can be distinguished: scattering with the spin-fluctuation mode and with the spin-fluctuation continuum. Since the electron density of states should peak at the gap energy, Δ , in the superconducting state and at the van Hove singularity, E_M , in both superconducting and normal states, the scattering associated with the mode Ω_{res} is expected to peak in between $\Omega_{\text{res}} + \Delta$ and $\Omega_{\text{res}} + E_M$, while the gapped continuum is expected to contribute at energies above 0.1 eV [12]. The presented results can be understood as follows: the contribution of the mode gradually increases with lowering temperature [Fig. 1(b)], while both contributions from the mode and continuum

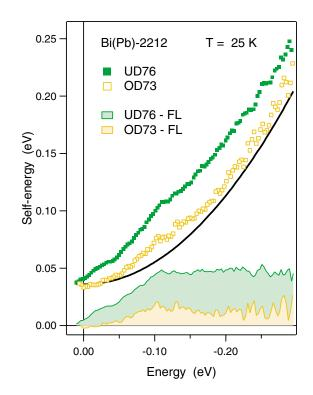


FIG. 3 (color). Strengthening of the scattering mode with underdoping. Comparison of the imaginary part of the selfenergy of nodal quasiparticles in Bi(Pb)-2212 underdoped $(T_c = 76 \text{ K})$ and overdoped $(T_c = 73 \text{ K})$ samples at 25 K. The black solid line represents a contribution from the Fermi liquid parabola. The shaded areas represent the contributions from the magnetic scattering obtained by subtraction of the FL parabola.

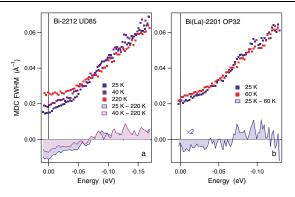


FIG. 4 (color). Sharpening of the scattering rate kink with lowering temperature for double- and single-layer compounds. The panels show the data for temperatures below and above the superconducting transitions, as well as their difference for underdoped ($T_c = 85$ K) Bi-2212 (a) and optimally doped ($T_c = 32$ K) Bi(La)-2201 (b) [for Bi(La)-2201, the difference is multiplied by factor of 2].

increase with underdoping (Fig. 3). The essential contribution from the spin-fluctuations in underdoped samples may result in a linear dependence of $\Sigma''(\omega)$, which had been considered as a manifestation of the MFL scenario.

The evidence that it is an additional channel, and not just a modification of the electronic density of states due to pseudogap opening, comes not only from comparison of the low temperature $\Sigma''(\omega)$ curves in Fig. 3 but also from the absolute value of the energy scale of the observed kink—at about 0.1 eV and only slightly dependent on doping (see Fig. 2); i.e., it cannot be explained by a gapped electronic density of states alone but only in combination with the spin-fluctuation mode and/or gapped spin-fluctuation continuum: for the values $\Omega_{\rm res} + \Delta$ and $\Omega_{\rm res} + E_M$, the increase of Δ and E_M with underdoping can be compensated by the decrease of $\Omega_{\rm res}$ [11].

An example where with lowering temperature the increase of the magnetic contribution overcomes the decrease of the contribution from the Auger decay in the energy range 0.07 eV $< |\omega| < 0.15$ eV is presented in Fig. 4(a) for the Pb-free UD85. We explain it by the rapid sharpening of the mode below T_c . We also observe a similar but rather weak effect for a single-layer Bi-2201, for which the observation of the neutron resonance mode has not yet been reported. Figure 4(b) shows the appearance of the scattering rate kink below the superconducting transition temperature ($T_c = 32$ K). The kink here has a similar energy scale (about 90 meV) that allows us to conclude that a spin-fluctuation mode is present in Bi-2201, but that its spectral weight is significantly smaller than in Bi-2212.

In conclusion, we have shown that the scattering rate kink, a new feature seen in the frequency dependence of the imaginary part of the self-energy by ARPES, makes it possible to distinguish between the different scattering channels. The main contribution to the scattering can be well understood in terms of the conventional Fermi liquid model, while the additional doping dependent contribution apparently has a magnetic origin. The latter manifests itself in the doping and temperature dependence. On the top of the usual Auger decay, even for the nodal quasiparticles, the magnetic contribution essentially increases with underdoping becoming dominant for the rest of the Brillouin zone [17,23] and therefore determines the unusual properties of the cuprates in the superconducting and pseudogap phases.

We acknowledge stimulating discussions with A. Chubukov, I. Eremin, and R. Hayn and technical support by R. Follath, O. Rader, R. Hübel, S. Leger, and M. Rümmeli. The project is part of the Forschergruppe FOR538 and is supported by the DFG under Grants No. KN393/4 and No. 436UKR17/10/04. H. B. and G. M. are grateful to the Swiss National Science Foundation and its NCCR Network "Materials with Novel Electronic Properties" for support.

- A. A. Abrikosov, L. P. Gor'kov, and I. E. Dzyaloshinskii, *Quantum Field Theoretical Methods in Statistical Physics* (Pergamon, Oxford, 1965).
- [2] For a review, see A. Damascelli, Z. Hussain, and Z.-X. Shen, Rev. Mod. Phys. **75**, 473 (2003).
- [3] T. Valla et al., Science 285, 2110 (1999).
- [4] P.V. Bogdanov et al., Phys. Rev. Lett. 85, 2581 (2000).
- [5] A. Kaminski et al., Phys. Rev. Lett. 86, 1070 (2001).
- [6] P. D. Johnson et al., Phys. Rev. Lett. 87, 177007 (2001).
- [7] A. Lanzara et al., Nature (London) 412, 510 (2001).
- [8] C. M. Varma *et al.*, Phys. Rev. Lett. **63**, 1996 (1989); Phys. Rev. Lett. **64**, 497(E) (1990).
- [9] P. B. Littlewood and C. M. Varma, Phys. Rev. B 46, 405 (1992).
- [10] R. Haslinger, A. Abanov, and A. Chubukov, Europhys. Lett. 58, 271 (2002).
- [11] H. F. Fong et al., Phys. Rev. B 61, 14773 (2000).
- [12] M. Eschrig and M. R. Norman, Phys. Rev. B 67, 144503 (2003).
- [13] X. J. Zhou et al., Nature (London) 423, 398 (2003).
- [14] A. Koitzsch et al., Phys. Rev. B 69, 140507(R) (2004).
- [15] A. A. Kordyuk et al., Phys. Rev. B 67, 064504 (2003).
- [16] A. A. Kordyuk et al., Phys. Rev. B 66, 014502 (2002).
- [17] T. K. Kim et al., Phys. Rev. Lett. 91, 167002 (2003).
- [18] D. van der Marel et al., Nature (London) 425, 271 (2003).
- [19] C. M. Varma, Z. Nussinov, and W. van Saarloos, Phys. Rep. 361, 267 (2002).
- [20] A. A. Kordyuk et al., Phys. Rev. Lett. 89, 077003 (2002).
- [21] S.V. Borisenko et al., Phys. Rev. Lett. 90, 207001 (2003).
- [22] Screening variation with doping, effecting the phonon spectrum, may cause only small changes in the scattering rate, primarily decreasing the energy of the scattering kink; see, e.g., O. Rösch and O. Gunnarsson, Phys. Rev. Lett. 92, 146403 (2004).
- [23] A. D. Gromko et al., Phys. Rev. B 68, 174520 (2003).